### JX 3-180 T10 NT20 (E)





Electric - Qmax 85 m<sup>3</sup>/h - 1416 l/min (374 USgpm) - Hmax 35 m (115 ft) Code not yet assigned



Indicative picture of the product

#### **Product Data**

Suction port

Threaded - 3" ISO 228 (BSP)

Delivery port

Threaded - 3" ISO 228 (BSP)

85 m<sup>3</sup>/h - 1416 l/min (374 USgpm)

35 m (115 ft)

Solids handling

27 mm (1")

Motor power

7,5 kW - 10 HP

Motor type

**IEC** standard

**Cast iron frame** 

Motor brand

**CEMP** 

Weight

**Benefits** 

4) Wear plate

the impeller

impeller

1) Rapid self-priming

3) Semi-open impeller

5) Easy maintenance

2) High resistance

191 kg (421 lb)

#### Close-coupled self-priming centrifugal pump with electric motor

#### **Characteristics**

The J series self-priming centrifugal pumps are used in applications where a rapid priming capacity is required from demanding suction heights combined with the ability to transfer and manage polluted fluids, dirty and abrasives with suspended large diameter solids. The system is based on an inspectable pump casing which also acts as a water tank allowing a first quick priming without auxiliary systems, simplifying management of the system and reducing the time for maintenance. Within the physically permitted suction height limits, J pumps are a more comfortable and reliable solution than submersible pumps and vertical submersed impeller pumps. JX pumps include a thermocouple for back-sealing quench fluid temperature measurement. The pumping units in accordance with Directive 2014/34 / EU, have the following identification marking:



### (€ (Ex) II 2/2 G Ex IIB T5...T3 Gb X

#### **Applications**

#### Industry:

clean, dirty, sandy, muddy, neutral, alkaline, acidic liquids; low viscous petroleum products, solvents even if dirty; milk of lime, caustic soda; washing, cooling, recirculation, smoke scrubbing.

#### Treatment:

pumping polluted corrosive wastewater containing sand, mud or solids in suspension; dosing neutralizing liquids; pumping out settled sludge.

loading and unloading; bilge pumping; washing, firefighting, stripping, sanitary duty and circulation.

#### Agriculture:

Without foot valve up to a height of 7.5 m (24.5 ft)

To abrasive liquids which are turbid and sandy

Easily replaceable cast iron wear plate, front to

Removable front cover for direct access to the

High thickness casting impact resistant

surface irrigation; liquid manure oxygenation; transfer and spraying liquid manure or fertilizers; distribution of liquid animal feed; transfer of wine must; washing.

Varisco S.r.I. has certified its Quality, Environment and Safety Management System in accordance with the requirements of the international standard ISO 9001-14001-45001, recognized by the Lloyd Register.

## JX 3-180 T10 NT20 (Ex





#### PERFORMANCE CURVES

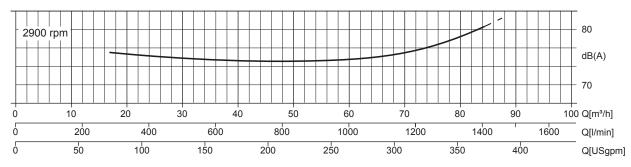
Test according to UNI EN ISO 9906 standard - level 2B Test liquid: clean water, density 1.000 kg/m³ Spherical solids handling: D.27 mm (1")

Priming time (2,900 rpm): 26s from 1,5 m (5 ft)

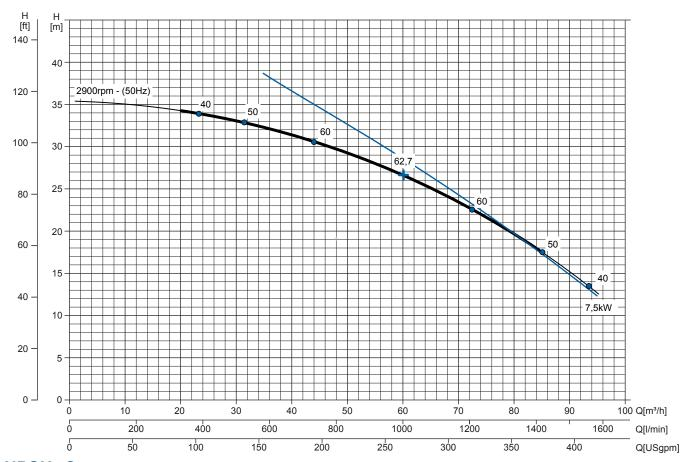
Installed power: 7,5 kW - 10 HP (2900 rpm)

#### **Noise Curve**

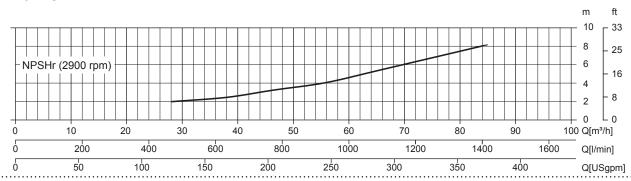
dB(A)=max noise level at 1 m



### **Multiple Speed Curve**



#### **NPSHr Curve**



# JX 3-180 T10 NT20 **Ex**



#### **TECHNICAL DATA**

#### **Pump**

Pump model J3-180 Qmax [2,900 rpm] 85 m³/h - 1416 l/min (374 USgpm) Hmax [2,900 rpm] 35 m (115 ft) Threaded - 3" ISO 228 (BSP) Suction port Delivery port Threaded - 3" ISO 228 (BSP) Impeller type Semi-open, 3 vanes Solids handling 27 mm (1") Casing ghisa EN 1563 EN-GJS-500 + QPQ Impeller EN 1563 EN-GJS-500 cast iron + QPQ Wear plate EN 1561 EN-GJL-200 cast iron + QPQ Non-return valve Check-valve, NBR Shaft C45E EN 10083-2 steel Mechanical seal Silicon carbide / Silicon carbide Elastomers NBR Lubrification Liquid "J" type - Temperature range from 0° up to 300°C Thermocouple Oiler Glass - Capacity 140 cc

QPO: type of nitrocarburizing case hardening that increases corrosion resistance, made in three steps; nitrocarburize+oxidize, polish, and post-oxidize

#### **Motor**

Mains supply (Three-phase)	380 VD/660 VY ± 5%	400 VD/690 VY ± 5%	415 VD/720 VY ± 5%
Frequency (Nominal speed)	50 Hz ± 2% / 2,900 rpm		
Absorbed current	14,14 A (D)	13,48 A (D)	13,03 A (D)
Starting Current Is/In	6.05	6.7	7.2
Efficiency (100%)	90,1% (IE3)	90,1% (IE3)	90,1% (IE3)
Model	CEMP		
Standards	IEC 60034-1		
Construction	Cast iron, TEFC		
Mounting arrangement	IM 2001 B35		
No. poles	2		
Rated power	7,5 kW - 10 HP		
Degree of protection	Ex-db IIB T4 Gb / IP55		
Markings	CE		
Insulation class/Temperature	F/80°K		
Duty type	Continuous - S1		
Temperature sensors	PTC, available as option		

#### **Arrangement**

Model	Close-coupled N		
Dimensions	356 x 867 x 491 mm (14 x 34 x 19")		
Coating	Polyurethane enamel, average thickness of 100 μm		
Color	RAL 5010 blue (standard)		
Features	Close-coupled with rigid coupling "N"		
Height connection	0,3 m (13")		

#### **Optionals**

Flanged ports DN80 PN16 EN1092-2 Type B	cod. 10042784	
Flanged ports 3" ANSI B16.1 Class 125 R.F.	cod. 10042819	

#### Weight

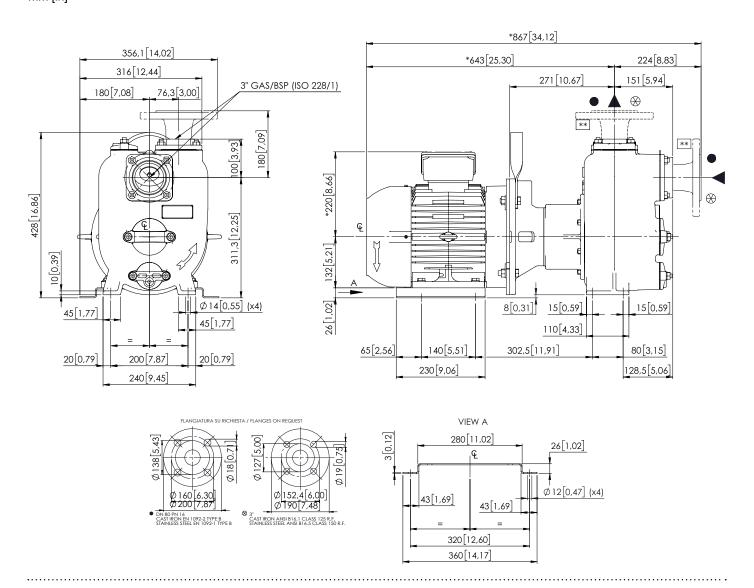
Net weight	191 kg (421 lb)

# JX 3-180 T10 NT20 **EX**



#### **DIMENSIONS**

mm [in]



#### PACKAGING DIMENSIONS

#### **Dimensions**

JX 3-180 T10 NT20 (L x W x H mm) Gross weight (pump + packing) 720 x 270 x 480 + BOX 201 kg (443 lb) Kg

